
Double Offset Handrail / On Hob For Class 9b buildings used for primary schools





Key features

- > Modular flexibility
- > No-weld assembly
- > Flat pack delivery> Reduced corrosion
- > Colour options
- > Available ex-stock
- > BIM & CAD Support

Applications suited to

- > DDA access ramps and stairs
- > Fire and access stairs
- > Aged care and accommodation
- > Hospitals, schools, universities
- > Public transport and sightseeing> Community and recreation centres

Specification Summary

Supply and install the proprietary AR110 handrail system to substrate according to Moddex specifications, or by a Moddex accredited installer.

Technical Data

Material

Stanchions & railsSteel/grade C250 & 350
Clamp fittings Malleable Cast iron

Clamp locking Stainless Steel screws (304)

Protective coating

Stanchions & railsG390 Hot Dip Galvanized (min 390g/m²)

Clamp fittings Hot-dip Galvanized with patented protective coating on threads

Optional Powder coating and paint specs*

* The standard process for Powder Coated and Painted handrail products is as follows: black steel is used for fabrication. The steel is sand blasted and a zinc primer coating is applied. The powder coat / paint coat is then applied over the zinc primer creating a dual shield coating with a decorative finish.

Dimensions

Variable depending on building/application/

Stanchions

Diameter	48.3mm OD 41.9mm ID	
Nominal Thickness	3.2mm	

Rails

Diameter	48.3mm OD 41.9mm ID
Nominal Thickness	3.2mm

Clamp fittings

Thickness	5.0mm (approx)
Locking screws	M12 x 1.75 x 11mm - DEXX Drive

Weight

Variable depending on building/application/code

Stanchion with clamps	7.2 to 8.0kg
Rail @ 6.0m	21.6kg

Fixings

Stanchion attachment to

Concrete	M12 galvanized mechanical concrete anchor
Structural steel	M16 galvanized high tensile bolt set
*Other Fixing options	are availble on request

Compliance

Moddex AR110 handrails are designed and manufactured in accordance with Australian Standard AS 1428.1-2009 and relevant statutory WHS Codes of Practice/Guidelines.

Galvanized to AS/NZS 4680:2006

Testing

Testing and performance based on requirement of Australian Standard AS1170.1 Clause 3.6 Table 3.3. Stringent vibration endurance tests have been performed

Warranty

5 years from date of purchase subject to correct installation, use and maintenance in accordance with manufacturer's specifications and recommendations, unless otherwise negotiated at the time of purchase.

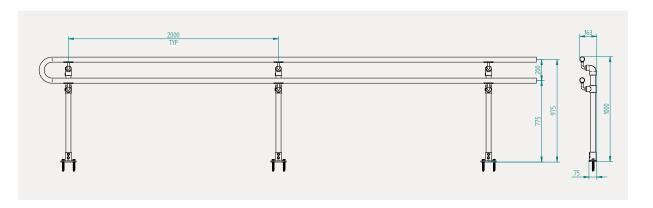
— Refer maintenance manua

Inspection & Maintenance

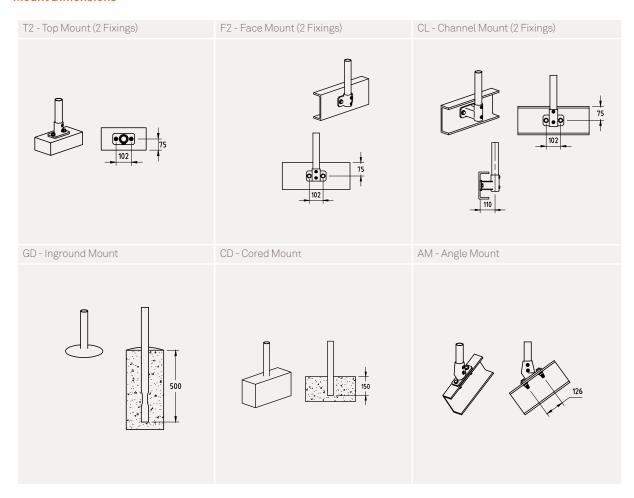
Visual inspection for any damage or loose fixings must be done periodically and prior to use. No certified maintenance required. Basic wear and tear preventative maintenance is recommended, as per manufacturer's specifications and recommendations.

— Refer maintenance manua

Technical Information



Mount Dimensions



Standard References

Excerpt from Australian Standard AS 1428.1:2009

10.3 (e) Ramps shall have a handrail complying with Clause 12 on each side of the ramp

10.3 (i) Ramps and intermediate landings shall have kerb rails on both sides that comply with the following:

The minimum height above the finished floor shall be $65\,\mathrm{mm}$.

The height of the top of the kerb or kerb rail shall not be within the range 75mm to 150mm above the finished floor.

The reshall be no longitudinal gap or slot greater than 20 mm in the kerb or kerb rail within the range 75 mm to 150 mm above the finished floor.iii.

Handrails shall have no obstruction to the passage of a hand along the rail.