TR20Y Tuffrail® Saftey Yellow Industrial Handrail Specifications

Top & Midrail

For level, rake or stair applications



Key features

- > Modular flexibility
- > No-weld assembly > Flat pack delivery
- > Reduced corrosion
- > Colour options
- Available ex-stock
- > BIM & CAD Support

Applications suited to

- > Service platforms and mezzanines
- > Warehouses and loading bays
- Airports and shopping centres
- > Retaining walls and culverts
- > Roof service areas and fall edges
 > Pedestrian pathways and footbridges
 > Carparks and community centres Refer to applicable Aust Standards and Building Codes

Specification Summary

Supply and install the proprietary TR20Y handrail system to substrate according to Moddex specifications, or by a Moddex accredited installer.

Technical Data

Material

Stanchions, rails & balustrades	Steel/grade C250 & 350	
Clamp fittings	Malleable Cast iron	
Clamp locking screws	Stainless Steel (304)	
Protective coating		
Stanchions, rails and balustrades	G390 Hot-dip Galvanized (min 390g/m²)	
Clamp fittings	Hot-dip Galvanized with patented protective coating on threads	
Optional	Powder coating and paint	

*The standard process for Powder Coated and Painted handrail products is as follows: black steel is used for fabrication. The steel is sand blasted and a zinc primer coating is applied. The powder coat / paint coat is then applied over the zinc primer creating a dual shield coating with a decorative finish.

Dimensions

Variable depending on building/application/ code Stanchions

otanomono	
Diameter	48.3mm OD 41.9mm ID
Nominal Thickness	3.2 – 4.0mm (loading dependent)
Rails	
Diameter	48.3mm OD 41.9mm ID
Nominal Thickness	3.2mm
Clamp fittings	
Thickness	5.0mm (approx)
Locking screws	M12 x 1.75 x 11mm - DEXX Drive

Weight

Variable depending on building/application/ code

Stanchion with clamps	7.2 to 8.0kg
Rail @ 6.0m	21.6kg
Fixings Stanchion attach	iment to
Concrete	M12 galvanized mechanical concrete anchor
Structural steel	M16 galvanized high tensile bolt set
*Other Fixing options	are availble on request

Compliance

Moddex TR20Y handrails are designed and manufactured in accordance with Australian Standard AS1657:2018 and relevant statutory WHS Codes of Practice/ Guidelines Galvanized to AS/NZS 4680:2006 & AS1450-2007

Testing

Testing and performance based on requirement of Australian Standard AS1170.1 Clause 3.6 Table 3.3. Stringent vibration endurance tests have been performed and independant testing has been carried out to confirm the suitability of the Moddex system in maritime conditions. The system has been tested by a NATA accredited laboratory to AS 1657:2018.

Warranty

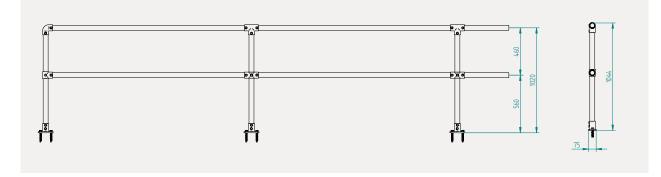
5 years from date of purchase subject to correct installation, use and maintenance in accordance with manufacturer's specifications and recommendations, unless otherwise negotiated at the time of purchase.

Refer maintenance manual

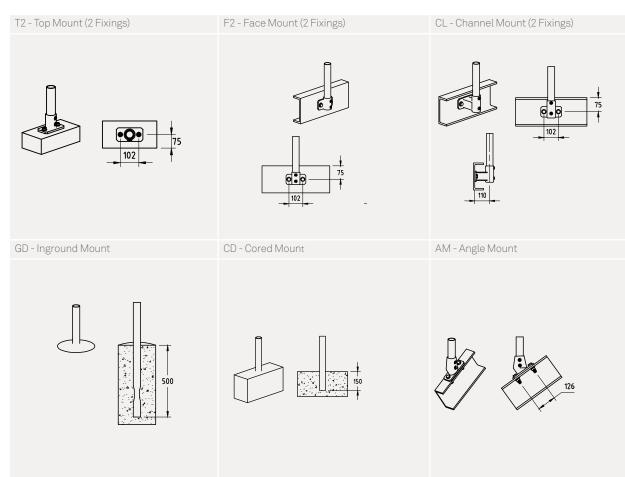
Inspection & Maintenance

Visual inspection for any damage or loose fixings must be done periodically and prior to use. No certified maintenance required. Basic wear and tear preventative maintenance is recommended, as per manufacturer's specifications and recommendations. Refer maintenance manual

Technical Information



Mount Dimensions



Standard References

Australian Standard AS 1657:2018 3.2.1.2 3.4.3 5.4 GUARDRAILING 5.4.1 5.4.2 5.5 TOEBOARD

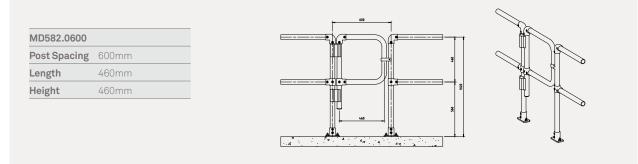
Important Note: Failure to supply and/or install proprietary product in accordance with above Standards and codes, specification and instructions, voids complete system certification and/or warranty.

Designed and manufactured by Moddex. ©Moddex Group. All Rights Reserved.

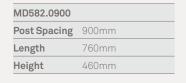
For information or technical support please contact us T 1800 663 339 (AU) T 0800 663 339 (NZ)

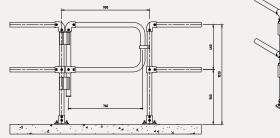
moddex.com.au|moddex.co.nz

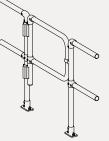
Technical Drawing MD582.0600 - Self Closing Gate



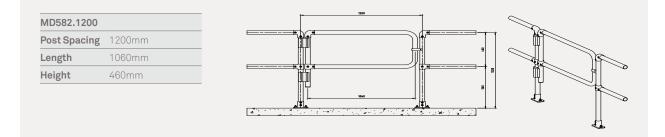
Technical Drawing MD582.0900 - Self Closing Gate



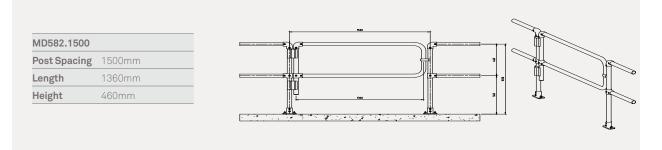




Technical Drawing MD582.1200 - Self Closing Gate



Technical Drawing MD582.1500 - Self Closing Gate



Technical Drawing - 900mm Custom Gate with Toeboard

MD582.0900	Custom
Post Spacing	900mm
Length	760mm
Height	1034mm

